

15 June 2019 ISSN 1992-2248 DOI: 10.5897/SRE www.academicjournals.org

## About SRE

Scientific Research and Essays (SRE) is a peer reviewed open access journal with the objective of publishing quality research articles in science, medicine, agriculture and engineering such as Nanotechnology, Climate Change and Global Warming, Air Pollution Management and Electronics etc.

SRE has an h5-index of 12 on Google Scholar Metrics

#### Indexing

Scientific Research and Essays is indexed in: Abstracts on Hygiene and Communicable Diseases

AgBiotech News and Information, Agricultural Engineering Abstracts, Agroforestry Abstracts, Animal Breeding Abstracts, Animal Production Database, Biocontrol News and Information Biofuels Abstracts, Botanical Pesticides, CAB Abstracts, CABI's Environmental Impact Chemical Abstracts (CAS Source Index), Crop Physiology Abstracts, Crop Science Database Dairy Science Abstracts, Field Crop Abstracts, Forest Products Abstracts Forest Science Database, Forestry Abstracts, Google Scholar, Grasslands and Forage Abstracts Helminthological Abstracts, Horticultural Science Abstracts, Irrigation and Drainage Abstracts Leisure, Recreation and Tourism Abstracts, Maize Abstracts, Matrix of Information for The Analysis of Journals (MIAR), Microsoft Academic, Nematological Abstracts.

#### **Open Access Policy**

Open Access is a publication model that enables the dissemination of research articles to the global community without restriction through the internet. All articles published under open access can be accessed by anyone with internet connection.

The Scientific Research and Essays is an Open Access journal. Abstracts and full texts of all articles published in this journal are freely accessible to everyone immediately after publication without any form of restriction.

#### **Article License**

All articles published by Scientific Research and Essays are licensed under the Creative Commons Attribution 4.0 International License. This permits anyone to copy, redistribute, remix, transmit and adapt the work provided the original work and source is appropriately cited. Citation should include the article DOI. The article license is displayed on the abstract page the following statement:

This article is published under the terms of the Creative Commons Attribution License 4.0 Please refer to https://creativecommons.org/licenses/by/4.0/legalcode for details about Creative Commons Attribution License 4.0

#### **Article Copyright**

When an article is published by in the Scientific Research and Essays, the author(s) of the article retain the copyright of article. Author(s) may republish the article as part of a book or other materials. When reusing a published article, author(s) should;

Cite the original source of the publication when reusing the article. i.e. cite that the article was originally published in the Scientific Research and Essays. Include the article DOI

Accept that the article remains published by the Scientific Research and Essays (except in occasion of a retraction of the article)

The article is licensed under the Creative Commons Attribution 4.0 International License.

A copyright statement is stated in the abstract page of each article. The following statement is an example of a copyright statement on an abstract page.

Copyright ©2016 Author(s) retains the copyright of this article.

#### **Self-Archiving Policy**

The Scientific Research and Essays is a RoMEO green journal. This permits authors to archive any version of their article they find most suitable, including the published version on their institutional repository and any other suitable website.

Please see http://www.sherpa.ac.uk/romeo/search.php?issn=1684-5315

#### **Digital Archiving Policy**

The Scientific Research and Essays is committed to the long-term preservation of its content. All articles published by the journal are preserved by <u>Portico</u>. In addition, the journal encourages authors to archive the published version of their articles on their institutional repositories and as well as other appropriate websites. <u>https://www.portico.org/publishers/ajournals/</u>

#### **Metadata Harvesting**

The Scientific Research and Essays encourages metadata harvesting of all its content. The journal fully supports and implement the OAI version 2.0, which comes in a standard XML format. See Harvesting Parameter

# Memberships and Standards



Academic Journals strongly supports the Open Access initiative. Abstracts and full texts of all articles published by Academic Journals are freely accessible to everyone immediately after publication.

# © creative commons

All articles published by Academic Journals are licensed under the Creative Commons Attribution 4.0 International License (CC BY 4.0). This permits anyone to copy, redistribute, remix, transmit and adapt the work provided the original work and source is appropriately cited.



Crossref is an association of scholarly publishers that developed Digital Object Identification (DOI) system for the unique identification published materials. Academic Journals is a member of Crossref and uses the DOI system. All articles published by Academic Journals are issued DOI.

Similarity Check powered by iThenticate is an initiative started by CrossRef to help its members actively engage in efforts to prevent scholarly and professional plagiarism. Academic Journals is a member of Similarity Check.

CrossRef Cited-by Linking (formerly Forward Linking) is a service that allows you to discover how your publications are being cited and to incorporate that information into your online publication platform. Academic Journals is a member of CrossRef Cited-by.



Academic Journals is a member of the International Digital Publishing Forum (IDPF). The IDPF is the global trade and standards organization dedicated to the development and promotion of electronic publishing and content consumption.



<u>COUNTER</u> (Counting Online Usage of Networked Electronic Resources) is an international initiative serving librarians, publishers and intermediaries by setting standards that facilitate the recording and reporting of online usage statistics in a consistent, credible and compatible way. Academic Journals is a member of <u>COUNTER</u>



Portico is a digital preservation service provided by ITHAKA, a not-for-profit organization with a mission to help the academic community use digital technologies to preserve the scholarly record and to advance research and teaching in sustainable ways.

Academic Journals is committed to the long-term preservation of its content and uses Portico



Academic Journals provides an <u>OAI-PMH</u>(Open Archives Initiatives Protocol for Metadata Harvesting) interface for metadata harvesting.

## Contact

Editorial Office:	sre@academicjournals.org
Help Desk:	helpdesk@academicjournals.org
Website:	http://www.academicjournals.org/journal/SRE
Submit manuscript online	http://ms.academicjournals.org

Academic Journals 73023 Victoria Island, Lagos, Nigeria ICEA Building, 17th Floor, Kenyatta Avenue, Nairobi, Kenya.

### **Editor-In-Chief**

#### **Prof. N.J. Tonukari** Department of Biochemistry Delta State University Abraka, Nigeria.

### Editors

### Dr. Vishnu Narayan Mishra

Department of Applied Mathematics and Humanities (AMHD), Sardar Vallabhbhai National Institute of Technology, Surat, India.

**Dr. Gökçen Firdevs Yücel Caymaz** Industrial Product Design, Istanbul Aydin Univeristy, Turkey.

**Dr. Junning Li** School of Mechatronic Engineering Xi'an Technological University, China

### Prof. Luigi Maxmilian Caligiuri

University of Calabria and Foundation of Physics Research Center (FoPRC), ITALY

**Dr. Tolga Gok** Torbali Technical Vocational School of Higher Education, Dokuz Eylul University, Turkey

**Dr. Jiawang Zhou** Department of Chemistry, Northwestern University, USA **Dr. Neelaabh Shankar** Biopharma, Finnegan, Henderson, Farabow, Garrett and Dunner LLP,USA.

**Dr. Hussein Togun** Department of Mechanical Engineering, University of Thiqar, Iraq

**Dr. Kamal Salih Taha** Electrical and Computer Engineering, Khalifa University, United Arab Emirates

**Dr. Sang-Bing Tsai** Zhongshan Institute, University of Electronic Science and Technology of China, China

**Dr. Vembu Ananthaswamy** Department of Mathematics, The Madura College (Autonomous), Madurai, Tamil Nadu, India

### Table of Content

Effectiveness of using oils extracts of *Peganum harmala and Rhanterium epapposum* against Khapra beetle (*Coleoptera: Dermestidae*) and their chemical compositions Zeinab Eltahir Bakheet Eltahir and Abdelhafiz Adam Dahab

68



Full Length Research Paper

### Effectiveness of using oils extracts of *Peganum harmala* and *Rhanterium epapposum* against Khapra beetle (*Coleoptera*: *Dermestidae*) and their chemical compositions

Zeinab Eltahir Bakheet Eltahir<sup>1</sup> and Abdelhafiz Adam Dahab<sup>2\*</sup>

<sup>1</sup>Department of Biology Faculty of Education, Majmaah University, 11952, Saudi Arabia. <sup>2</sup>Environment, Natural Resources and Desertification Research Institute, National Centre for Research, Sudan.

#### Received 10 April, 2019; Accepted 30 May, 2019

Essential oils extracted from two medicinal plants *Peganum harmala and Rhanterium epapposum* native to the Arabian Peninsula specially Saudi Arabia, were evaluated for their larvicidal effects and emergence of Khapra beetle (*Trogoderma granarium*) adults. The oil analyzed by thin layer chromatography, the results of phytochemical analysis indicated that the presence of Alkaloids, flavonoids Triterpenes, Cumarins and Tannins in the two ethanolic extracts. The most abundant compounds were alkaloids and flavonoids. The essential oil of *P. harmala* showed toxicity against *T. granarium* third instar larvae with equivalent LD50 values of 23.5  $\mu$ g/ml, when fed on treated seeds, with significant mortality rates up to 66% in three days. Whereas the toxicity effect was 49.7  $\mu$ g/ml against *T. granarium* third instar, larvae contact treated surface. The essential oil of *R. epapposum* resulted into higher toxicity with LD50 values of 22.3  $\mu$ g/ml with significant mortality up to 70% in three days. Comparing total mortality percentages of *R. epapposum and P. harmala* ethanoic extract on different treatments gives a good insight about their bioactivity.

Key words: Insecticidal effect, oil extract, botanical insecticide, khapra beetle.

#### INTRODUCTION

Rice (*Oryza sativa* L.) continues to be the main source of food calories and proteins in several countries. Rice (*Oryza sativa* L.) attacked by various arthropods same as many other stored grain products causing quantitative and qualitative losses. Furthermore, food insect contamination represents a crucial problem for food industries and for export commodities (Rajendran et al., 2002). *T. granarium* (Everts) (*Coleoptera: Dermestidae*) known as khapra beetle is one of the most famous primary insect pest of stored grains. It is mostly found in tropical and subtropical regions of Asia and Africa (Viljoen, 1990). Khapra beetle is very common in geographical areas characterized by high temperature and low humidity (Ghanem and Shamma, 2007). Infestation of the khapra beetle is often followed by colonization of secondary insect pests and fungus that

\*Corresponding author. E-mail: abdelhafizdhb@gmail.com

Author(s) agree that this article remain permanently open access under the terms of the <u>Creative Commons Attribution</u> <u>License 4.0 International License</u>

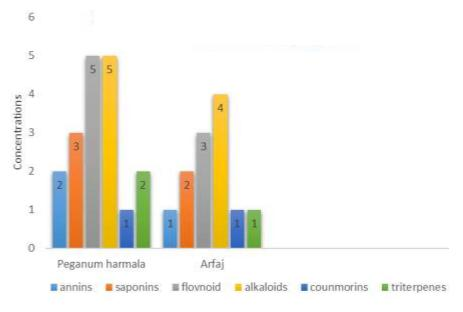


Figure 1. Phytochemical analysis of Peganum harmala and Rhanterium epapposum.

can leads to decline of quality and loss the weight of food grains (El Nadi et al., 2001). It has been reported that larvae consumed approximately 3 to 12 mg of food during their development and more food was consumed in constant darkness however, constant light accelerated development but reduced oviposition (Sohi and Upadhyay, 1986).

During the last decades, various chemicals have been widely applied as standard practice to control agricultural pests both in the field and in the postharvest processes. Generally, gaseous and liquid insecticides, mainly in phosphine and methyl bromide are commonly used for controlling the stored grain insect pest because they are cost effective (Islam et al., 2010). However, the constant use of these chemicals may cause selection of resistances to insecticides in agricultural pests, environmental pollution with negative side effects on human health and on non-target arthropods, which can ultimately leads to the disrupting of biological control (Desneux et al., 2007). Therefore, there has been increasing worldwide interest in the development of alternative and sustainable means for modern pest management strategies, including re-appraisal of plant derivate usage (Aliakbarpour et al., 2011).

All of these problems lead to encouraging more research to look for promising sources of environmentally safe and natural pesticide such as Neem, Garad, Jatropha, Fenugreek and Datura as an alternatives package of Integrated Pest Management (IPM) systems for controlling pests. The search for safe naturally occurring pesticides to control field crops and store pests has been intensified. The most promising are those derived from plants. Bio-pesticides represent one of the

best alternatives to chemicals for the development of environmental-friendly and safe strategies for pest management (Copping and Menn, 2000). A number of investigations identified and screened a variety of promising chemical compounds from leaves and seeds of many botanical families, which found to be as insect feeding deterrents and growth inhibitors. These compounds have various physiological and behavioral effects on stored product insects, including toxic, repellant, and antifeeding properties (Isman, 2006). The insecticidal activity of various plant extracts and more broadly of some plant-derived substances (Botanicals) is well known and their use was maintained for thousands of years throughout all the agricultural regions of the world (Regnault-Roger et al., 2012).

#### MATERIAL AND METHODS

#### **Collection of plant materials**

The Arfag (*Rhanterium epapposum*) and Harmel (*Peganum harmala*) plants were collected from different locations of Majmaah area in Saudi Arabia in the early flowering period (March to April 2018) Figure 2 and 3. The fresh plant samples were air-dried in the shade for one week at environmental temperature (25 to 28°C) daytime at room until they were crisp Figure 1. The dried parts were mechanically grinded to powder by using an electric blender, and sieved through mesh size of 0.5 mm. The resulting fine powders were stored in glass jars until further uses.

#### Extraction of the plant oils

Samples of 50 g of Arfag and Harmel plants powder were extracted with organic solvent (Ethanol 80%) for about 72 hrs, using a soxhlet



Figure 2. The Arfag (Rhanterium epapposum).



Figure 3. Harmel (Peganum harmala).

apparatus. After extraction, the solvent removed by means of a rotary evaporator, yielding the extracted compound. The nonsoluble portion of the extracted solid remaining in the soxhlet thimble was discarded. The extracts were stored in the refrigerator under 4°C until needed for bioassay.

#### Phytochemical screening

The prepared organic solvent (ethanol) were subjected to phytochemical screening to tentatively identify the different chemical groups present in each Ethanoic extract, using thin layer chromatography.

#### Insect culture

A sample of *T. granarium* was collected from different stores in the area. The insects were kept separately together with whole rice grains in earthen pots, covered with a muslin cloth and secured with rubber bands. The insects reared to breed under laboratory conditions. To secure stock of larvae for the bioassay tests at room temperature.

#### **Toxicity bioassay**

The larva's bioassay tests of 80% ethanoic extract derived from (Arfag and Harmel powder) and control carried out. Four replications for each respective plant extract concentrations 40, 20, 10, and 5  $\mu$ g/ml. Two methods of application were used.

The first method was contact toxicity using treated-filter paper bioassay by using the Impregnated filter paper described (Nenaah, 2011). Each test concentration was applied uniformly to a filter paper disc (Whatman No. 1, 9 cm diameter, 63.6 cm<sup>2</sup>) the treated filter papers were left to dry at room temperature for 20 min. After evaporation of the solvent, each filter paper was confined to the bottom of a 9 cm diameter Petri dish.

The second method feeding toxicity by using treated seeds, each 10 g sound and clean Rice (*O. sativa* L.) seeds were treated with 1 ml of respective plant ethanolic extract concentrations, and left to dry for 30 minutes under room conditions. The treated seeds were introduced in the Petri dishes, including an ethanol as controls, where 10 third instar larval were introduced for each Petri dish containing treated-filter paper and treated seeds, while the control Petri dish were treated with ethanol only. All treatments were set up in four replicates along with control sets and arranged in a completely randomized design. After 3 days, the dead larvae were recorded and the survived larvae were kept for further 7 days to record the emerged adults. The data were statistically compared according to the completely randomized design and Duncan's Multiple Range test.

#### RESULTS

This experiments were conducted to check out the efficacy of two widely spread plants native to the deserts of the Arabian Peninsula specially Saudi Arabia where it is known locally as Arfag and Harmel against third instar larvae and emerged adults of T. granarium. The experiments were conducted using two different methods at diverse concentrations as presented in Table 1 to 4. The analysis of variance of larval mortality after 3 days and emerged adult after 10 day of feeding on treated seeds with different oil extracts concentrations of R. epapposum and P. harmala revealed highly significant variations (P < 0.01) Table 1. Conversely, the larval mortality from residual contact toxicity of P. harmala and R. epapposum showed known significant differences among the four different concentrations (40, 20, 10, and 5 µg/ml) compared to the untreated control (Table 2).

The feeding toxicity of larvae on residues of *R.* epapposum leaves ethanoic extract at 40  $\mu$ g/ml concentration showed the best significant results 70% mortality compared with all other treatments after 7 days. While the lower concentrations 20, 10, 5  $\mu$ g/ml shown 60, 50, and 40% mortality respectively. Further, the feeding toxicity of larvae from *P. harmala* ethanoic extract at 40 and 20  $\mu$ g/ml concentrations gave significant mortality rates 66% and 63%, respectively, after 3 days of investigations, as compared with the control. However, the lower doses (10  $\mu$ g/ml) of *P. harmala* also showed significant mortality effects 53 % compared with those of the control Table 1.

Treatment	Concentration (µg/ml)	Mortality %	SD	LC50	LC90
Peganum harmala	40 µg/ml	66.7 <sup>a</sup>	5.8		
	20 µg/ml	63.3 <sup>a</sup>	5.8		
	10 µg/ml	53.3 <sup>b</sup>	15.3	23.5	329.2
	5 µg/ml	30.0 <sup>c</sup>	20		
	Control	23.3 <sup>d</sup>	5.8		
Rhanterium epapposum	40 µg/ml	70.0 <sup>a</sup>	0		
	20 µg/ml	60.0 <sup>ab</sup>	17.3		
	10 µg/ml	50.0 <sup>bc</sup>	10	22.3	591.7
	5 µg/ml	40.0 <sup>cd</sup>	10		
	Control	23.3 <sup>d</sup>	5.8		

Table 1. Khapra beetle, 3rd instar larval mortality from feeding toxicity on treated Rize seeds (Method A).

Means in the same column followed by the same letter(s) are not significantly different at P= 0.05 according to Duncan's Multiple Range test.

Table 2. Khapra beetle, 3rd instar larval mortality from contact toxicity using treated-filter paper bioassay (Method B).

Treatment	Concentration (µg/ml)	Mortality (%)	SD	LC50	LC90
Peganum harmala	40	56.7 <sup>a</sup>	11.5		
	20	46.7 <sup>a</sup>	25.2		
	10	53.3 <sup>a</sup>	5.8	49.7	2559.8
	5	30.0 <sup>a</sup>	10		
	Control	23.3 <sup>a</sup>	5.8		
Rhanterium epapposum	40	73.3 <sup>a</sup>	5.8		
	20	56.7 <sup>a</sup>	20.8		
	10	30.0 <sup>a</sup>	36.1	27.01	153.3
	5	30.0 <sup>a</sup>	20		
	Control	23.3 <sup>a</sup>	5.8		

Means in the same column followed by the same letter(s) are not significantly different at P= 0.05 according to Duncan's Multiple Range test.

Table 3. Khapra beetle, emerged adults from feeding toxicity on treated Rize seeds.

Treatment	Concentration (µg/ml)	Emerged adults %	SD
	40	0.0 <sup>c</sup>	0
	20	6.7 <sup>c</sup>	5.77
Peganum harmala	10	6.7 <sup>c</sup>	5.77
	5	16.7 <sup>a</sup>	5.77
	Control	76.7 <sup>b</sup>	5.77
	40	13.3 <sup>ª</sup>	5.77
	20	6.7 <sup>a</sup>	5.77
Rhanterium epapposum	10	6.7 <sup>a</sup>	5.77
	5	6.7 <sup>a</sup>	11.55
	Control	76.7 <sup>b</sup>	5.77

Means in the same column followed by the same letter(s) are not significantly different at P= 0.05 according to Duncan's Multiple Range test.

Treatment	Concentration (µg/ml)	Emerged adults (%)	SD	
Peganum harmala	40	0.0 <sup>b</sup>	0	
	20	20.0 <sup>b</sup>	0	
	10	6.7 <sup>b</sup>	5.77	
	5	6.7 <sup>b</sup>	5.77	
	Control	55.7 <sup>a</sup>	42.15	
Rhanterium epapposum	40	26.7 <sup>a</sup>	11.55	
	20	20.0 <sup>a</sup>	17.32	
	10	20.0 <sup>a</sup>	10	
	5	23.3 <sup>a</sup>	11.55	
	Control	76.7 <sup>b</sup>	5.77	

 Table 4. Khapra beetle, emerged adults from contact toxicity using treated-filter paper bioassay.

Means in the same column followed by the same letter(s) are not significantly different at P= 0.05 according to Duncan's Multiple Range test.

On the other hand, the emerged adults from larvae fed on *P. harmala* oil treated seed at 40  $\mu$ g/ml concentration showed the best significant effect after 10 days resulting on 0% adults compared to control that have 76 % emerged adults. The emerged adults from larvae fed on *R. epapposum* oil treated seed at 40  $\mu$ g/ml concentration also revealed significant effect 13% adults compared to control that have 76% emerged adults. The subsequent lower concentrations (20, 10 and 5  $\mu$ g/ml) of *P. harmala* and *R. epapposum* gave lesser number of emerged adults with significant differences compared to untreated one Tables 3 and 4.

Overall, the results of testing the insecticidal effects of all ethanolic extracts of the two plants, at each four dosage rates (5, 10 and 20, 40)  $\mu$ g/ml, showed insecticidal activity indicating that the rate of insect mortality increases with an increase in concentrations and exposure time, conversely the number of emerged adults decreased by an increase in concentration Tables 3 and 4.

#### DISCUSSION

Botanical insecticides affect various insects in different ways depending on the physiological characteristics of the insect species as well as the type of the insecticidal plant. The components of various botanical insecticidal can be classified into different groups specifically; repellents, feeding deterrents, antifeedants, toxicants, growth retardants, chemosterilants and attractants (Rajashekar et al., 2012). From this study, the effects of *P. harmala and R. epapposum* ethanolic oils extracts confirmed toxic effects against larvae and the emerget adults of Khapra beetle (*T. granarium*). Since these plants showed some variable degrees of toxicity actions on the pest, hence the chances of getting lethal doses were ultimately increased with an increase in concentration. It seemed that the toxicity effects of tested plants on insects mainly through stomach action rather than contact action. Therefore, relatively longer time is required to induce their mortality effects.

The results showed that the residual contact toxicity of *P. harmala* ethanolic extract were not very effective against *T. granarium* after 10 day. These findings are in agreement with Salari et al. (2012), who reported that *P. harmala* acetonic extract was not very effective against *T. castaneum* after 3 days. While Jbilou (Jbilou et al., 2006) have reported that, the methanol extract from *P. harmala* seeds had a high insecticidal effect on *T. castaneum* after 32 days. This difference was probably due to the slow action of some plant extracts.

Considering the literature of botanical insecticides, different results were reported. In 2003, Abbassi (Abbassi et al., 2003) reported that the alkaloids extracted by ethanol from *P. harmala* leaves caused significant mortality of the desert locust, (*Schistocerca gregaria*, reduced female fecundity, as well as hatching rate when compared to the untreated control. Santos et al. (2016) found that *Tagetes erecta* and *Tagetes patula* have flavonoids compounds that can encourage and expand its use as a natural insecticide. (Pujiarti and Fentiyanti 2017) reported that *Eucalyptus deglupta* essential oils have repellent activity against *Culex quinquefasciatus* mosquito. (Santos et al., 2016) found that *T. erecta* and *T. patula* have flavonoids compounds that can encourage and expand expand its use as a natural insecticide.

Plant secondary natural products are natural chemicals extracted from plants and used as an excellent alternative to synthetic or chemical pesticides (Suthisut et al., 2011). The results of phytochemical analysis (Figure 1) indicated that the presence of Alkaloids, Flavonoids Triterpenes, Cumarins and Tannins in the two ethanolic extracts of *P. harmala* and *R. epapposum*, while the Flavonoids have, the highest concentrations as compared to other components. Flavonoids are one of the most important groups of natural substances, which play an important role in the protection of plants against plant feeding insects' and herbivores (Acheuk and Doumandij-Mitiche, 2013).

Flavonoids could be useful in a pest-management strategy to protect the plant against insect pests by influencing their behavior, growth and development (Simmonds and Stevenson, 2001). The toxic effect of essential oils, other than the variability of phytochemical patterns, involves several other reasons. The entry point of the toxin, commonly, through inhalation, ingestion or absorption through the skin by insects (Regnault-Roger, 1997). Insects have shown to be very sensitive to feeding application toxicity assays with essential oils, based on the results of the feeding toxicity bioassay of larvae using *R. epapposum* and *P. harmala* ethanoic extract.

#### Conclusion

The *R. epapposum* and *P. harmala* ethanolic seed extract are effective and could be valuable for *T. granarium* control since it was capable of affecting the treated larvae through contact and oral toxicity. The potent insecticidal actions obtained by these plants are encouraging for additional research to incorporate such botanical extracts in integrated pest management programmes. Further evaluations needed to study bioassay of more concentrations at different exposure time, besides their phytochemical analysis through modern techniques to identified effects of each compound against *T. granarium* species and other pests.

#### **CONFLICT OF INTERESTS**

The authors have not declared any conflict of interests.

#### ACKNOWLEDGMENT

The authors are grateful to the Deanship of Scientific Research at Majmaah University, Kingdom of Saudi Arabia for the financial support in carrying out this study (Project Number No. 102/28).


#### REFERENCES


- Abbassi K, Atay-Kadiri Z, Ghaout S (2003). Biological effects of alkaloids extracted from three plants of Moroccan arid areas on the desert locust. Physiological Entomology 28:232-236.
- Acheuk F, Doumandji-Mitiche B (2013). Insecticidal activity of alkaloids extract of Pergularia tomentosa (Asclepiadaceae) against fifth instar larvae of Locusta migratoria cinerascens (Fabricius 1781) (Orthoptera: Acrididae). International Journal of Science and

Advanced Technology 3:8-13.


- Aliakbarpour H, Salmah MC, Dzolkhifli O (2011). Efficacy of neem oil against thrips (Thysanoptera) on mango panicles and its compatibility with mango pollinators. Journal of Pest Science 84:503-512.
- Copping LG, Menn JJ (2000). Biopesticides: a review of their action, applications and efficacy. Pest Management Science: formerly Pesticide Science 56:651-676.
- Desneux N, Decourtye A, Delpuech J-M (2007). The sublethal effects of pesticides on beneficial arthropods. Annual Review of Entomology 52:81-106.
- El Nadi A, Elhag E, Zaitoon A, Al-Doghairi M (2001). Toxicity of three plants extracts to Trogoderma granarium Everts (Coleoptera: Dermestidae). Pakistan Journal of Biological Sciences 4:1503-1505.
- Ghanem I, Shamma M (2007). Effect of non-ionizing radiation (UVC) on the development of Trogoderma granarium Everts. Journal of Stored Products Research 43:362-366.
- Islam MS, Hasan MM, Lei C, Mucha-Pelzer T, Mewis I, Ulrichs C (2010). Direct and admixture toxicity of diatomaceous earth and monoterpenoids against the storage pests Callosobruchusmaculatus (F.) and Sitophilus oryzae (L.). Journal of Pest Science 83:105-112.
- Isman MB (2006) Botanical insecticides, deterrents, and repellents in modern agriculture and an increasingly regulated world. Annual Review of Entomology 51:45-66.
- Jbilou R, Ennabili A, Sayah F (2006). Insecticidal activity of four medicinal plant extracts against Tribolium castaneum (Herbst) (Coleoptera: Tenebrionidae) African Journal of Biotechnology 5(10).
- Nenaah G (2011) Individual and synergistic toxicity of solanaceous glycoalkaloids against two coleopteran stored-product insects. Journal of Pest Science 84:77-86.
- Pujiarti R, Fentiyanti P K (2017). Chemical compositions and repellent activity of *Eucalyptus tereticornis* and Eucalyptus deglupta essential oils against *Culex quinquefasciatus* mosquito. Thai Journal of Pharmaceutical Sciences 41:19-24.
- Rajashekar Y, Bakthavatsalam N, Shivanandappa T (2012). Botanicals as grain protectants. Psyche: A Journal of Entomology 2012.
- Rajendran S, Mahendran O, Kannan R (2002). Lithium ion conduction in plasticized PMMA–PVdF polymer blend electrolytes. Materials Chemistry and Physics 74:52-57.
- Regnault-Roger C (1997). The potential of botanical essential oils for insect pest control. Integrated Pest Management Reviews 2:25-34.
- Regnault-Roger C, Vincent C, Arnason JT (2012). Essential oils in insect control: low-risk products in a high-stakes world. Annual review of Entomology 57:405-424.
- Salari E, Ahmadi K, Dehyaghobi RZ, Purhematy A, Takalloozadeh HM (2012). Toxic and repellent effect of harmal (*Peganum harmala* L.) acetonic extract on several aphids and Tribolium castaneum (Herbst). Chilean Journal of Agricultural Research 72:147.
- Santos PC, Santos V, Mecina G, Andrade A, Fegueiredo P, Moraes V, Silva R (2016). Insecticidal activity of *Tagetes* sp. on *Sitophilus zeamais* Mots. International Journal of Environmental and Agriculture Research 2:31-38.
- Simmonds MS, Stevenson PC (2001). Effects of isoflavonoids from Cicer on larvae of *Heliocoverpa armigera*. Journal of chemical Ecology 27:965-977.
- Sohi H, Upadhyay R (1986). Occurrence of *Cladobotryum* variospermum (Link) Hughes on Polyporus fungi under natural conditions. Current Science 55:1037-1038.
- Suthisut D, Fields PG, Chandrapatya A (2011). Fumigant toxicity of essential oils from three Thai plants (Zingiberaceae) and their major compounds against *Sitophilus zeamais*, *Tribolium castaneum* and two parasitoids. Journal of Stored Products Research 47:222-230.
- Viljoen J (1990). The occurrence of Trogoderma (Coleoptera: Dermestidae) and related species in southern Africa with special reference to *T. granarium* and its potential to become established. Journal of Stored Products Research 26:43-51.

#### **Related Journals:**




















#### www.academicjournals.org